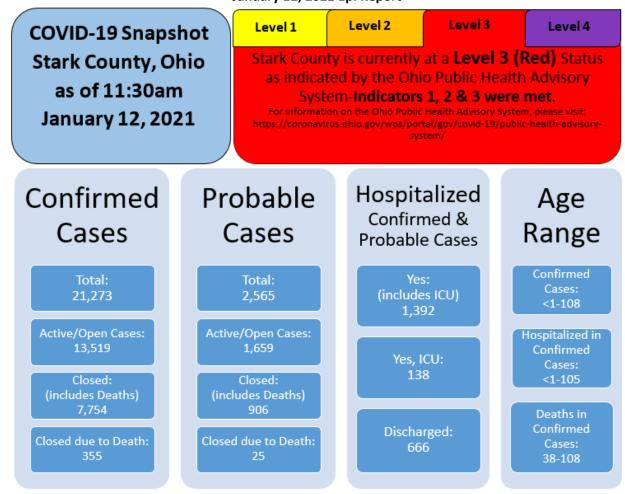


Alliance City Health Department Massillon City Health Department Canton City Public Health

Stark County Health Department

Stark County, Ohio January 12, 2021 Epi Report



All data contained is preliminary and is subject to change as more information is reported to Ohio Department of Health (ODH). Data presented in this document is based on data as of 1.12.2021 11:30 am (for Stark County data) and/or 2:00pm (for Ohio data). Cases from previous days are likely to change as more information is entered. Caution should be exercised as data is subject to change. Numbers may differ from ODH depending on time data was accessed.

For questions regarding this report, please contact: Amanda Archer, MPH <u>aarcher@cantonhealth.org</u> Jessica Boley, RD, LD <u>jboley@cantonhealth.org</u> Chelsea Sadinski, MPH <u>SadinskiC@starkhealth.org</u>







Page 1

A joint collaboration between Stark County Public Health Agencies Final 1.12.2021

Stark County Epi Situational Report - COVID-19 Table 1 as of: 1/12/2021 2:00PM

Next report scheduled: 1/15/2021

Cases Reported to Stark LHDs					
Data as of 1.12.2021 11:30					
Positive/Confirmed	21,273				
Hospitalized	1368	6.43%			
ICU Admissions	134	0.63%			
Deaths in Confirmed					
Cases	355	1.67%			
Probable Cases	2565				
Deaths in Probable					
Cases 25					

Cases Reported to ODH						
Data as of 1.12.2021 14:00						
Positive/Confirmed	702,846					
Hospitalized*	41,863	5.96%				
ICU Admissions*	6,237	0.89%				
Deaths in						
Confirmed Cases	8,805	1.25%				
Probable Cases	90,092					
Deaths in Probable						
Cases	997					

*Hospitalized & ICU includes confirmed & probable

Descriptive Statistics for Stark County Confirmed Cases

Gender					
	Confirme	Deaths			
Male	9,139	185			
Female	11,789	55.4%	170		
Unknown	345	1.6%	0		
Total	21,273		355		

Ethnicity					
	Hispanic	Non-Hisp	Unknown*		
Count	294	10,456	10,523		
%	1%	49%	49%		

Race						
			Asian/Pacific	American		
	White	Black	Islander	Indian/Alaskan	Other	Unknown*
Count	11,311	1,316	79	35	533	7,999
%	53.2%	6.2%	0.4%	0.2%	2.5%	37.6%

*Unknown counts includes refused to answer responses

Hospitalization Information for Stark County Confirmed Cases-Cumulative Counts

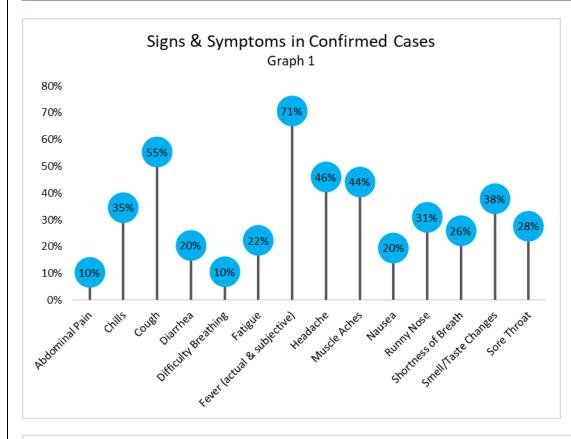
	Hospitalized	ł	If hospitalized, in ICU?		Discharged from Hospital			
Yes	1,368	6.4%	Yes	134	10%	ICU	94	
No	19,649	92.4%	No	1234	90%	Other	557	
Unknown	256	1.2%				Some cases m	may be discharged due to death.	

Stark County Vaccination Update as of 1/12/2021

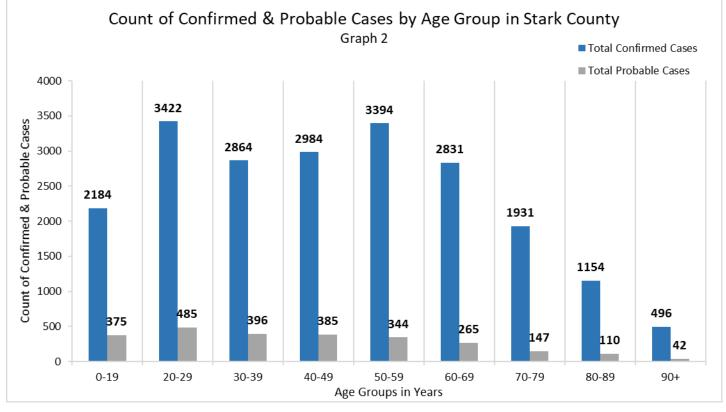
Current Vaccination Group Eligible	Vaccine Started	Vaccine Completed	
Dhase 14	Count: 10,810	Count: 0	
Phase 1A	2.92% of population		

A joint collaboration between Stark County Public Health Agencies Final 1.12.2021

Page 2



Graph 1 shows the incidence of signs and symptoms reported in documented symptomatic confirmed cases. Cases that have no symptoms documented or are documented asymptomatic are not included. We have combined fever (documented > 100.4) &subjective fever. This is due to recognizing that everyone does not own a thermometer and therefore cannot give an actual temperature to flag the indicator. We are hoping these changes will provide a clearer picture regarding symptoms present.

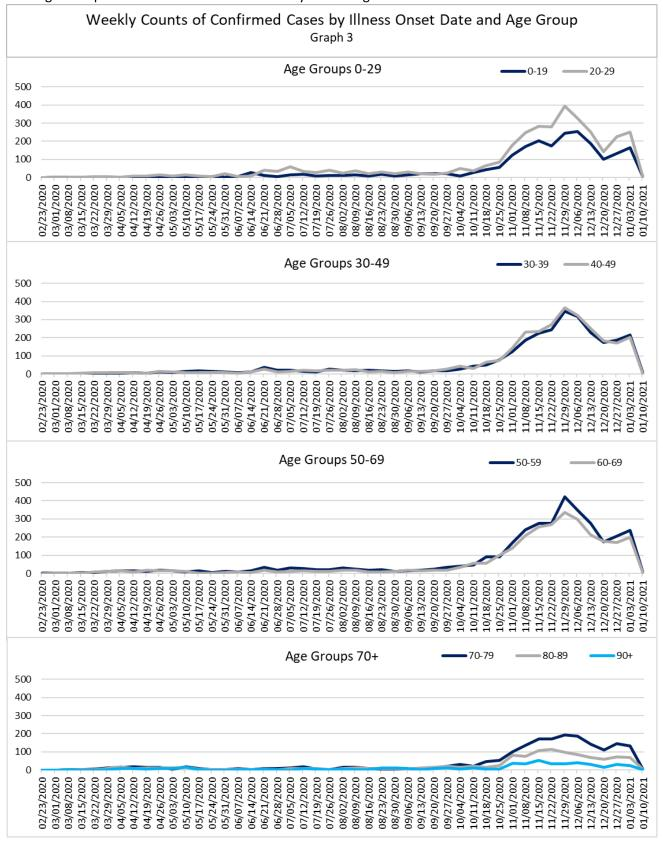


Graph 2 shows the cumulative number of laboratory-confirmed and probable cases by age group. There are 16 probable cases and 13 confirmed cases in which date of birth is currently unknown and not shown in graph above.

A joint collaboration between Stark County Public Health Agencies Final 1.12.2021

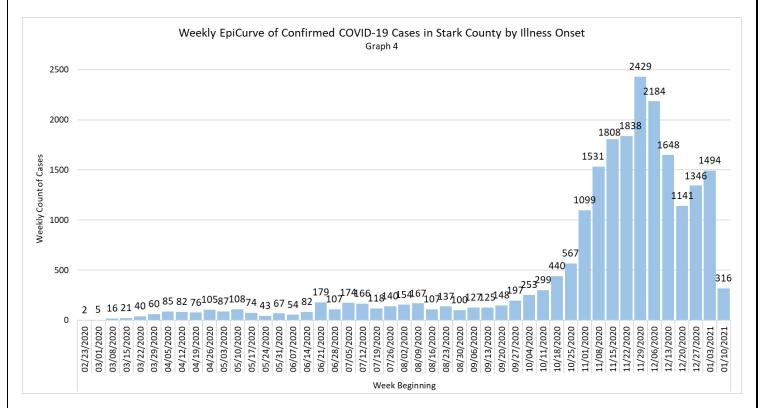
Page 3

Graph 3 shows a breakdown of confirmed cases by week by age groups. There are 13 confirmed cases in which date of birth is currently unknown and not shown in graph below. As with all data contained in this report, caution is advised when looking at the past 2-3 weeks of data due to delays in testing results.

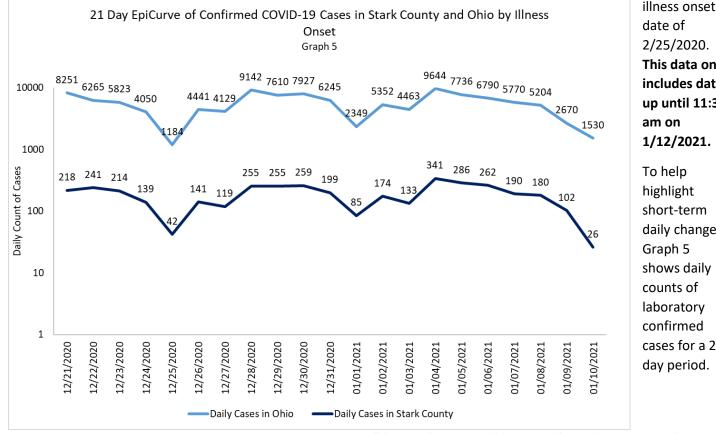


A joint collaboration between Stark County Public Health Agencies Final 1.12.2021

 $P_{age}4$



Graph 4 shows the EpiCurve which displays the total number of laboratory-confirmed cases per week, based on the illness onset date for Stark County. If the illness onset date is not available, the earliest known date is utilized, which could be the date the specimen was collected, the date of the test results or the date reported to the local health department. Counts will change as additional information is collected. Stark County's first confirmed case reported an

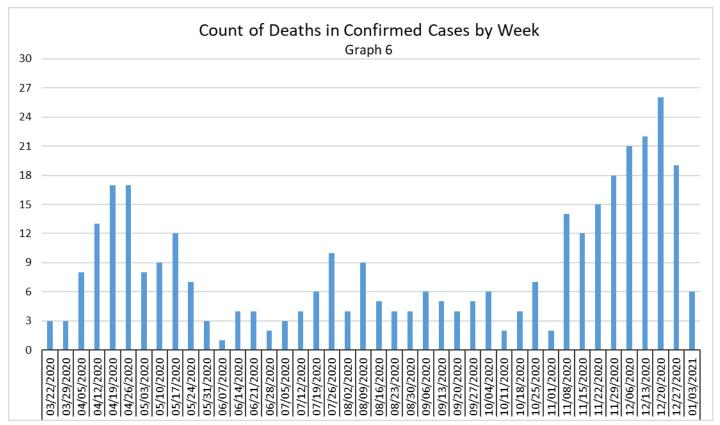


2/25/2020. This data only includes data up until 11:30 1/12/2021.

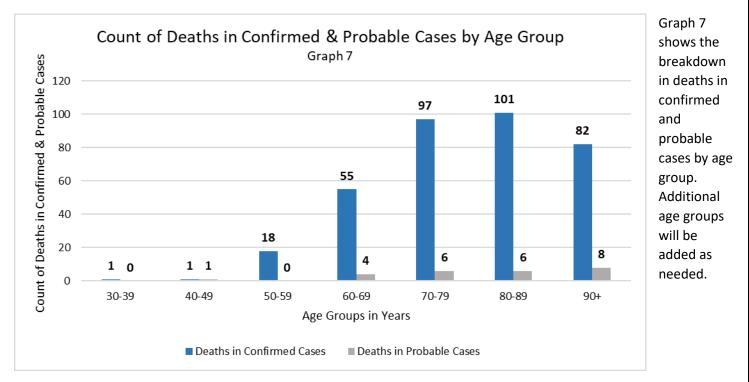
highlight short-term daily changes, shows daily counts of laboratory confirmed cases for a 21day period.

 $\mathsf{Page}\mathsf{D}$

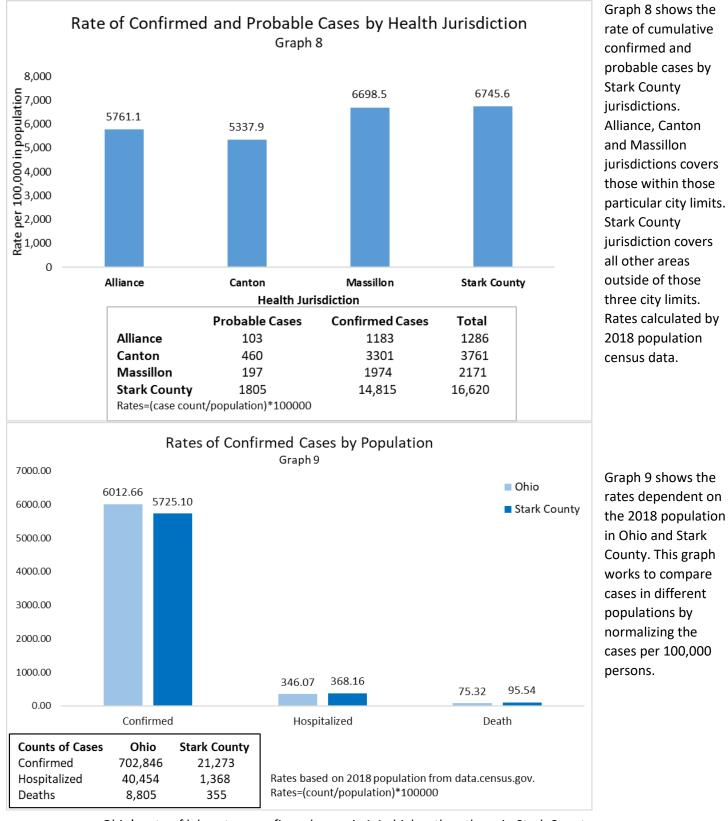
A joint collaboration between Stark County Public Health Agencies Final 1.12.2021



Graph 6 is a breakdown of death counts in laboratory-confirmed cases by week in which the death occurred. Includes only deaths reported to the local health department as of 11:30 am on 1/12/2021. This isn't an automated process which is why it may be a week or longer for a death to be documented.



 ${}^{\mathsf{Page}}6$



- Ohio's rate of laboratory confirmed cases is 1.1x higher than those in Stark County.
- Stark County's rate of laboratory confirmed cases who require hospitalization is 1.1x higher than Ohio's rate.
- Stark County's rate of death due to COVID-19 complications is 1.3x higher than Ohio's rate.

A joint collaboration between Stark County Public Health Agencies Final 1.12.2021

Page



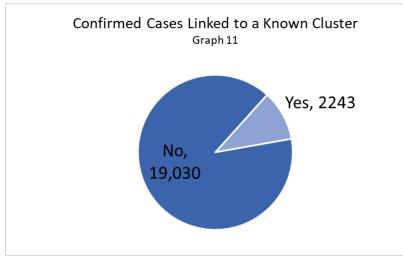
Graph 10 is the count of confirmed cases closed or closed due to death. Stark County has a total of 7754 cases closed of which 355 are due to death.

Cases can be closed for the following reasons:

• The person passed away. Can be either COVID-related or not COVID-related.

• Symptoms have resolved in that case.

• The person is no longer being followed by the local health department.



A cluster is defined as 2 or more cases with a common time and place of exposure. In Stark County, commonly these are work place, congregate living or family event/party settings. Additionally, cases that were exposed to original case members of the cluster and they subsequently became ill are also then linked to the original cluster.

We have removed the graph associated with health care workers and long-term care facilities. For more information on long-term care facilities including breakdown by facility and by resident/staff, please visit: https://coronavirus.ohio.gov/wps/portal/gov/covid-19/dashboards/long-term-care-facilities/cases https://coronavirus.ohio.gov/wps/portal/gov/covid-19/dashboards/long-term-care-facilities/cases https://coronavirus.ohio.gov/wps/portal/gov/covid-19/dashboards/long-term-care-facilities/cases

Background from www.cdc.gov: Coronavirus disease 2019 (COVID-19) is a respiratory illness that can spread from person to person. The virus that causes COVID-19 is a novel coronavirus that was first identified during an investigation into an outbreak in Wuhan, China.

Confirmed

• Meets confirmatory laboratory evidence. NOTE: Asymptomatic infections are reportable as confirmed cases.

Probable

• Meets presumptive laboratory evidence AND was reported on or after November 1, 2020; OR

o For reports received prior to November 1, 2020: meets presumptive laboratory evidence AND either clinical criteria OR epidemiologic linkage; OR

• Meets clinical criteria AND epidemiologic linkage with no confirmatory laboratory testing performed for SARS-CoV-2; OR

• Meets vital records criteria with no confirmatory laboratory evidence for SARS-CoV-2.

Counts and rates are based on date of illness onset. If onset date is unknown, the earliest known date is utilized. Any rates based on counts less than 10 are considered unreliable and caution should be exercised when interpreting. Due to testing restrictions, data may be skewed. Report compiled by Canton City Public Health.

Data is sourced from: coronavirus.ohio.gov, ODH data warehouse, and census.gov. "These data were provided by the Ohio Department of Health. The Department specifically disclaims responsibility for any analyses, interpretations or conclusions."

For information regarding test priorities, please visit: <u>https://coronavirus.ohio.gov/static/docs/COVID-19-Testing-Guidance.pdf</u>

For information regarding testing sites, please visit: <u>https://coronavirus.ohio.gov/wps/portal/gov/covid-19/testing-ch-centers/</u>

For information on Restart Stark, including guidance and resources for Stark County, please visit: <u>https://coronavirus-response-stark-county-resources-starkcountyohio.hub.arcgis.com/</u>

For information on the Ohio Public Health Advisory System, please visit: https://coronavirus.ohio.gov/wps/portal/gov/covid-19/public-health-advisory-system/

For information on testing Statewide, please visit: <u>https://coronavirus.ohio.gov/wps/portal/gov/covid-</u>19/dashboards/key-metrics/testing

For information on vaccinations, please visit: <u>https://coronavirus.ohio.gov/wps/portal/gov/covid-19/covid-19-vaccination-program</u>